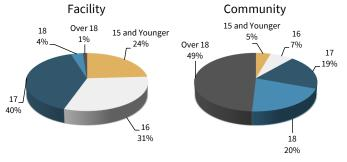
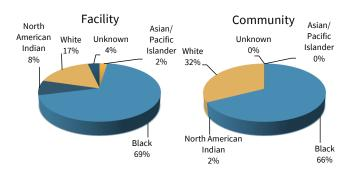
End of the Month Population

	Male	Female
Copper Lake School	0	8
Grow Academy	5	0
Lincoln Hills School	46	0
Mendota Juvenile Treatment Center	24	0
Facility Total	75	8
NWRO (NW Regional Offices) WI Youth	23	3
NWRO Interstate Compact Juveniles	18	1
SERO (SE Regional Office) WI Youth	60	0
SERO Interstate Compact Juveniles	7	2
Community Total	108	6

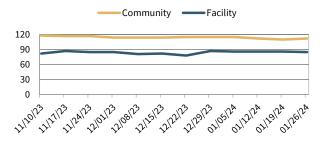
Age



Race



Population Trends



Community numbers represent youth supervised by a DJC State Agent who are not residing in a state juvenile facility.

Facility numbers include both long term (commitments) and short term placements at CLS, Grow, LHS, and MJTC.

Facility Admissions

	Male	Female	Total
Direct County Referral	1	0	1
DJC Commitment*	1	0	1
Youth admitted to a facility under a court ordered state juvenile commitment			
DJC Sanction/Hold	1	0	1
Transfer from Community to Grow	1	0	1
Total	4	0	4

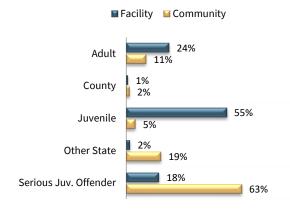
*Commitments in January were from the following counties:

Dane

Facility Releases

	Male	Female	Total
Expiration of Commitment	5	0	5
Graduated from Grow Program	1	0	1
Release to DAI	1	0	1
Transfer to Community Supervision	6	0	6
Total	13	0	13

Commitment Types*



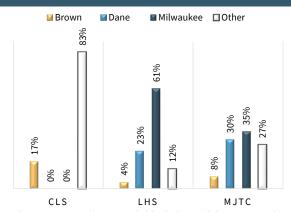
Dual Commitments**

Of 197 total youth under DJC's care, 40 have a dual commitment.

*Youth can have multiple commitments at the same time. Commitment Type data represents all commitments held by youth under DJC's care.

**Dual Commitments are defined by youth with commitments by both the juvenile and adult court system. Adult commitments include prison and probation sentencing.

Facility Commitments by County



Other Counties: Adams, Bayfield, Clark, Fond du Lac, Kenosha, Lincoln, Portage, Racine, Sawyer, Sheboygan, Vilas, Waukesha, Winnebago, Wood

State

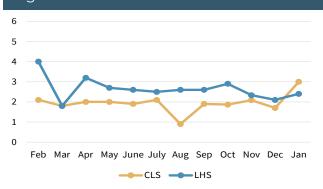
<u>a</u>

Administrative Confinement Placements

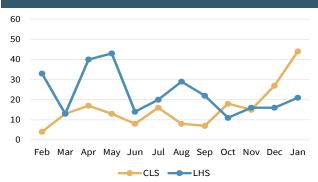


As of June 2023, youth pending transfer are not included in the average Administrative Confinement duration.

Avg. Hours in Administrative Confinement



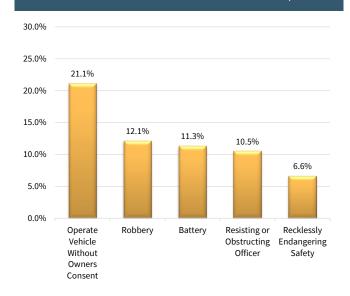
Physical Intervention*



Administrative Confinement and Physical Intervention statistics are from February 2023 - January 2024.

*Physical Intervention is defined by the use of physical or mechanical restraints for youth and staff safety.

Prominent Offenses for Youth at CLS/LHS





Division of Juvenile Corrections

Education at CLS/LHS

July 2022 – June 2023

High School Achievements	LHS	CLS	Total
Credits Earned	187.00	19.25	206.25
Diplomas Awarded	3	1	4
Equivalency Diplomas Awarded	9	0	9

Corrections at a Glance

January 2024

For further information, contact:

Wisconsin Department of Corrections 3099 East Washington Avenue Post Office Box 8930 Madison, Wisconsin 53708-8930 Phone: (608) 240-5900 Fax: (608) 240-3371

Brochure available online at: www.doc.wi.gov/Pages/DataResearch/DataAndReports

We Believe In **YOU!**

Youth

Our organization
Uniting families and communities

DJC: Building hope to develop healthy youth, caring professionals, strong families, and safe communities.